Date:

First name:

Signature:





ADMISSION: Presentation and graphic representation of an economic content

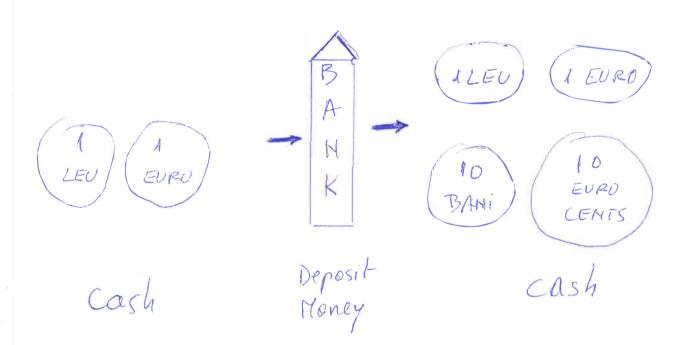
The name of the chosen economic content

(to be filled in by hand inside the box below, the candidate may choose from a list imposed by the faculty)

MONEY. THE MONETARY MARKET

The graphic representation of the chosen economic content

(it contains a scheme or a diagram at choice which the candidate will design by hand inside the box below, using any necessary writing tools through which he/she will aim at representing the chosen economic content graphically)




The description of the graphic representation of the chosen economic content

(it contains a brief description of the graphic representation of the economic content which was chosen from the list imposed by the faculty; 50-100 words; the text of the section is filled in by hand inside the box below)

Savings can be turned into money deposits, which bring interest. The financial-banking institutions take the cash, use it as deposit money, and at maturity they give back the cash to the depositors Cunless they consider a different option).

Surname	Father's initial:
First name:	

Date:





ADMISSION: Presentation and graphic representation of an economic content

The name of the chosen economic content

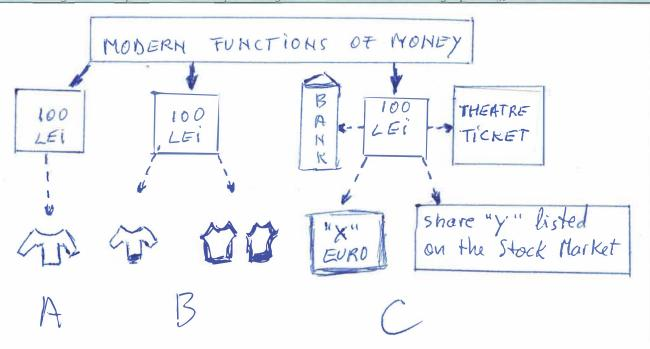
(to be filled in by hand inside the box below, the candidate may choose from a list imposed by the faculty)

MONEY. THE MONETARY MARKET

The graphic representation of the chosen economic content

Signature:

(it contains a scheme or a diagram at choice which the candidate will design by hand inside the box below, using any necessary writing tools through which he/she will aim at representing the chosen economic content graphically)



The description of the graphic representation of the chosen economic content

(it contains a brief description of the graphic representation of the economic content which was chosen from the list imposed by the faculty; 50-100 words; the text of the section is filled in by hand inside the box below)

In modern times, the most relevant functions of money take into account the realities economic entities have to manage.

A. Means of exchange function, respectively means of payment.

B. Value measurement junction

c. Means of reserve function, respectively universal money function.

Date:

Father's initial:

First name:

Signature:





ADMISSION: Presentation and graphic representation of an economic content

The name of the chosen economic content

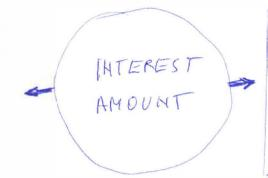
(to be filled in by hand inside the box below, the candidate may choose from a list imposed by the faculty)

MONEY. THE MONETARY MARKET

The graphic representation of the chosen economic content

(it contains a scheme or a diagram at choice which the candidate will design by hand inside the box below, using any necessary writing tools through which he/she will aim at representing the chosen economic content graphically)

Income creditor



for the Debtor

PURPOSE: - investment - technologies PURPOSE: - Consumer

The description of the graphic representation of the chosen economic content

(it contains a brief description of the graphic representation of the economic content which was chosen from the list imposed by the faculty; 50-100 words; the text of the section is filled in by hand inside the box below)

The double character of interest depends on the subject of the banking operation: a) the creditor aims at stimulating the general economic activity (including their own evolution);
b) the debtor (in this case, a physical entity) is motivated both by obtaining the goods they want and by producing income, which will facilitate the return of the credit and of the interest (at maturity). First name:

Date:

Signature:





ADMISSION: Presentation and graphic representation of an economic content

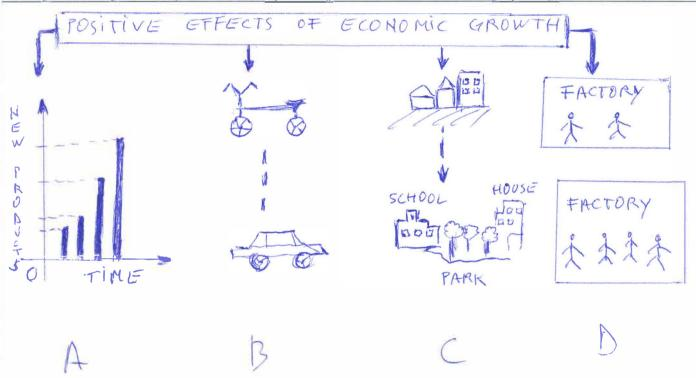
The name of the chosen economic content

(to be filled in by hand inside the box below, the candidate may choose from a list imposed by the faculty)

ECOHOMIC GROWTH

The graphic representation of the chosen economic content

(it contains a scheme or a diagram at choice which the candidate will design by hand inside the box below, using any necessary writing tools through which he/she will aim at representing the chosen economic content graphically)



The description of the graphic representation of the chosen economic content

(it contains a brief description of the graphic representation of the economic content which was chosen from the list imposed by the faculty; 50-100 words; the text of the section is filled in by hand inside the box below)

Economic growth has several positive effects, which refer mainly to the following concrete elements: (A) the creation of new products; (B) the evolution of the living standard along with social-economic development; (C) the promotion of viable institutions; (B) the decrease of the unemployment rate (the occupancy rate, respectively).

Date:

Father's initial:

First name:

Signature:





ADMISSION: Presentation and graphic representation of an economic content

The name of the chosen economic content

(to be filled in by hand inside the box below, the candidate may choose from a list imposed by the faculty)

ECOHOMIC GROWTH

The graphic representation of the chosen economic content

(it contains a scheme or a diagram at choice which the candidate will design by hand inside the box below, using any necessary writing tools through which he/she will aim at representing the chosen economic content graphically)

ECOHOMIC
GROWTH

Structures

Models

ECONOMIC
DEVELOPMENT

The description of the graphic representation of the chosen economic content

(it contains a brief description of the graphic representation of the economic content which was chosen from the list imposed by the faculty; 50-100 words; the text of the section is filled in by hand inside the box below)

Although they have similar purposes (being applicable and referring to quantifiable aspects through economic modelling), the two concepts differ. Growth makes development possible; however, it is mostly oriented towards quantitative indicators. On the other hand, development is possible only by including in the analysis the predominantly qualitative and structural indicators.

Father's initial:

First name:

Date: Signature:





ADMISSION: Presentation and graphic representation of an economic content

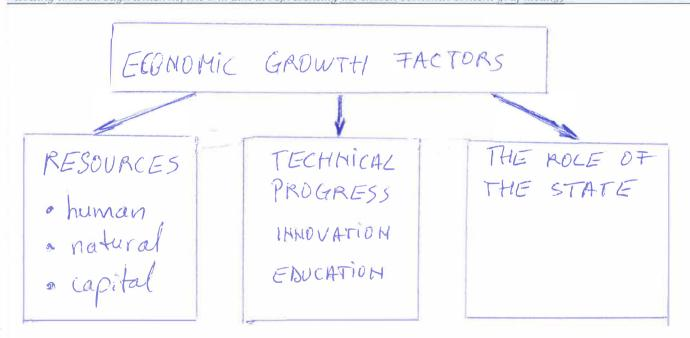
The name of the chosen economic content

(to be filled in by hand inside the box below, the candidate may choose from a list imposed by the faculty)

ECOHOMIC GROWTH

The graphic representation of the chosen economic content

(it contains a scheme or a diagram at choice which the candidate will design by hand inside the box below, using any necessary writing tools through which he/she will aim at representing the chosen economic content graphically)



The description of the graphic representation of the chosen economic content

(it contains a brief description of the graphic representation of the economic content which was chosen from the list imposed by the faculty; 50-100 words; the text of the section is filled in by hand inside the box below)

Among the factors that determine economic growth, the essential ones are those nominated by: resources, technical progress, innovation, educational system. The state is undoubtedly the pillar of the whole structure through the economic policy it is promoting.

Date:

First name:

met name.

Signature:







ADMISSION: Presentation and graphic representation of an economic content


The name of the chosen economic content

(to be filled in by hand inside the box below, the candidate may choose from a list imposed by the faculty)

THE OPPORTURITY COST

The graphic representation of the chosen economic content

(it contains a scheme or a diagram at choice which the candidate will design by hand inside the box below, using any necessary writing tools through which he/she will aim at representing the chosen economic content graphically)



The description of the graphic representation of the chosen economic content

(it contains a brief description of the graphic representation of the economic content which was chosen from the list imposed by the faculty; 50-100 words; the text of the section is filled in by hand inside the box below)

A student who practices professional sport receives a camp ticket for the period when a sport competition is taking place, the opportunity cost shows the potential gain the subject loses when they make a decision at the expense of another which they give up). In this case, the student decides which option is more relevant to him. Example: Change the camp means an opportunity cost given by renouncing at the sport competition — and the other way around.

First name:

Father's initial:

ADMISSION



Date:

Signature:

ADMISSION: Presentation and graphic representation of an economic content

The name of the chosen economic content

(to be filled in by hand inside the box below, the candidate may choose from a list imposed by the faculty).

OPPORTUHITY

The graphic representation of the chosen economic content

(it contains a scheme or a diagram at choice which the candidate will design by hand inside the box below, using any necessary writing tools through which he/she will aim at representing the chosen economic content graphically)

1,000.000 Investing in an existing business which brings profit in dividends Starting a business with Juture growth

The description of the graphic representation of the chosen economic content

(it contains a brief description of the graphic representation of the economic content which was chosen from the list imposed by the faculty; 50-100 words; the text of the section is filled in by hand inside the box below)

In each case A and B, the subject gives something: either a potential gain, or the volatility of an idea, or the control over an economic entity ex We must identify the possible variables correctly so that the subject would estimate (anticipate returns, make a decision, assume their option, respectively.

Father's initial:

First name:

Date:

Signature:





ADMISSION: Presentation and graphic representation of an economic content

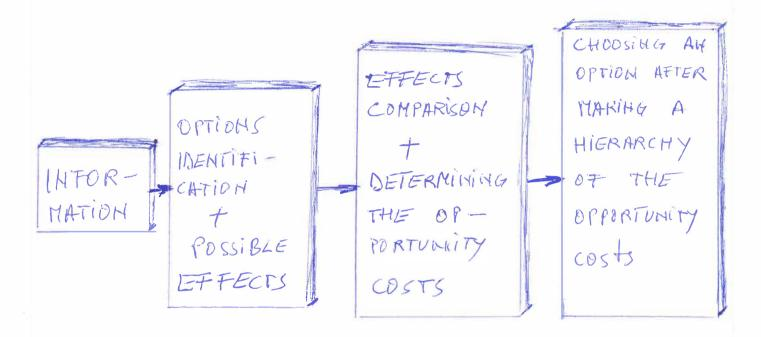
The name of the chosen economic content

(to be filled in by hand inside the box below, the candidate may choose from a list imposed by the faculty)

THE OPPORTUNITY COST

The graphic representation of the chosen economic content

(it contains a scheme or a diagram at choice which the candidate will design by hand inside the box below, using any necessary writing tools through which he/she will aim at representing the chosen economic content graphically)



The description of the graphic representation of the chosen economic content

(it contains a brief description of the graphic representation of the economic content which was chosen from the list imposed by the faculty; 50-100 words; the text of the section is filled in by hand inside the box below)

The opportunity cost supposes the identification of the working options and of their effects. Making a hierarchy of opportunity costs becomes essential during the corresponding process, because it shows the potential gain the subject loses when they make a decision at the expense of another.